

1001 NW 111 Avenue • Miami, Florida 33172 Phone: 305.470.5757 • Fax: 305.470.5832



95 Express Monthly Operations Report – February 2017

On October 16, 2016, 95 Express commenced tolling operations for Segments 2 and 3; starting at the Golden Glades Interchange (SR 826) in Miami-Dade County to Broward Boulevard in Broward County. This monthly report has been updated to include the key performance indicators of all three operating segments.

February 2017 Statistics		Segment 1 (7 miles)			Segment 2 (1 mile)				Segment 3		(4 r	(4 miles)	
		1S	:	1N		25		2N		3S		3N	
Trips (vehicles)													
- ITD Trips**	75	,631,996	81,	180,538		3,325,885	2	,822,875	2	2,783,772	2	,550,750	
- FY 2016-2017 Total Trips	7	,604,816	7,	.021,305		3,325,885	2	,822,875	2	2,783,772	2	,550,750	
- FY 2016-2017 Average Monthly Trips		950,602		877,663		665,177		564,575		556,754		510,150	
- Total Trips for Month	1	942,519	1	870,378	-	655,391	1	545,536	1	563,937	1	504,798	
- FY 2016-2017 Average Exempt Monthly Trips		36,459		34,371		20,894	Ĭ	18,182		14,986		12,754	
- Total Exempt Trips for Month	1	37,383	1	35,201	1	22,034	1	19,309	1	16,252	1	13,765	
Revenue													
- ITD Revenue**	\$ 73	3,372,944	\$ 90,	.595,894	\$	1,615,375	\$ 1	,094,338	\$ 1	1,088,611	\$	994,243	
- FY 2016-2017 Revenue	\$ 9	,048,895		193,439	\$	1,615,375		,094,338		1,088,611	\$	994,243	
- Total Revenue for Month	\$ 1	,368,176		810,507	\$	371,442	\$	239,158	\$	246,285	\$	222,190	
<u>Tolls</u>													
- Range Charged for Month	\$0.00 - \$10.50		\$0.00 - \$10.50		\$0.00 - \$3.00		\$0.00 - \$3.00		\$0.00 - \$0.50		\$0.00 - \$0.50		
- Average Weekday	\$1.87		\$2.86		\$0.67		\$0.48		\$0.48		\$0.48		
- Average Peak Period*	\$3.06		\$7.40		\$1.24		\$0.46		\$0.46		\$0.47		
- Average Weekend	\$0.75		\$0.63		\$0.49		\$0.49		\$0.49		\$0.49		
- Average Off Peak	\$1.50		\$1.57		\$0.53		\$0.49		\$0.48		\$0.48		
- 85th Percentile	\$3.75		\$7.25		\$0.50		\$0.50		\$0.50		\$0.50		
Volume (vehicles)													
- FY 2016-2017 Average Weekday		34,450		31,411		24,329		20,458		20,882		18,961	
- Average Weekday for Month	1	36,715	1	33,460	1	25,494	1	21,140	1	22,406	1	20,132	
- FY 2016-2017 Average Peak Period*		9,034		7,295		5,044		4,679		4,115		4,421	
- Average Peak Period* for Month	1	9,843	1	7,926	1	5,324	1	4,913	1	4,385	1	4,776	
Speed (mph) (EL Target ≥ 45 mph)	EL	LL	EL	LL	E	L LL	EL	LL	EL	LL	EL	LL	
- FY 2016-2017 Average Weekday	65	56	64	57	65	62	66	59	69	63	64	59	
- Average Weekday for Month	65	56	64	57	64	1 61	66	59	69	64	63	58	
- FY 2016-2017 Average Peak Period*	57	40	45	27	44	1 54	63	56	69	61	62	44	
- Average Peak Period* for Month	57	38	42	25	40	51	63	56	68	61	62	41	
ITD Average Operated Above 45 MPH		99.6%		97.9%		94.9%		99.8%		99.9%		99.7%	
FY 2016-2017 Avg. Operated Above 45 MPH		98.9%		94.8%		94.9%		99.8%		99.9%		99.7%	
Operated Above 45 MPH for Month	1	99.1%	1	93.5%	4	93.7%	1	99.7%	1	100.0%	1	99.3%	
Remained Open to Motorists during Month		95.8%		94.7%		98.9%		99.4%		96.5%		99.6%	
Closed due to Planned Construction		2.9%		1.6%		0.3%		0.6%		3.1%		0.0%	
Closed due to Non-recurring Events (<5% Target)		1.3%		3.7%		0.8%		0.0%		0.4%		0.4%	

Increase/Decrease vs. Fiscal Year (FY) Average

Bold = Current Month's Values

EL (Express Lanes); LL (Local Lanes); ITD (Inception to Date); FY (Fiscal Year); *Peak Period = 6-9 AM (Southbound) and 4-7 PM (Northbound) **1N Commenced Tolling on 12/5/2008; 1S on 1/15/2010; 2N, 2S, 3N and 3S on 10/16/2016

All data shown is based on best available information at time of report.

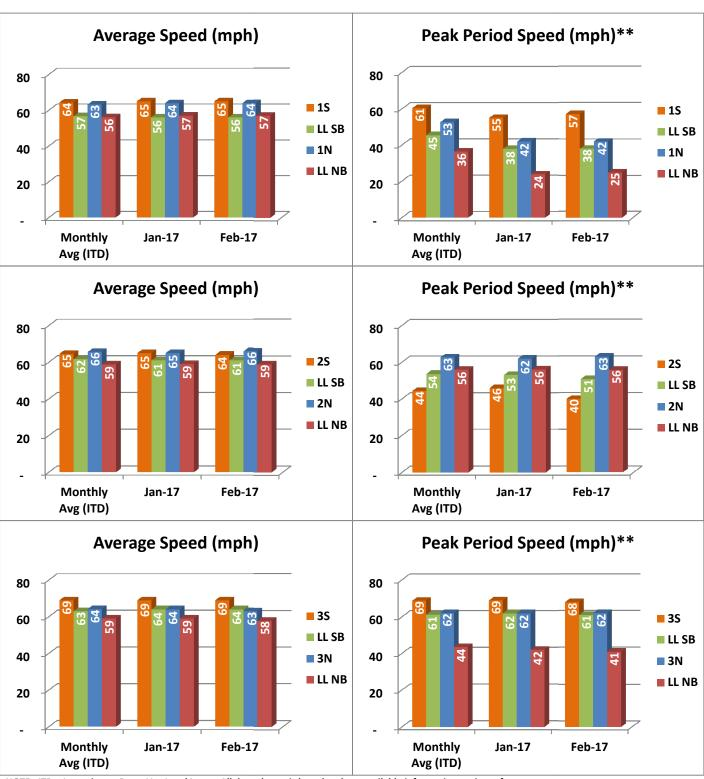
SURGUIDE

1001 NW 111 Avenue • Miami, Florida 33172 Phone: 305.470.5757 • Fax: 305.470.5832



Operations/Traffic Statistics - Speed Data

** Peak Period is defined as 6-9 AM (southbound) and 4-7 PM (northbound).



NOTE: ITD = Inception to Date; LL = Local Lanes; All data shown is based on best available information at time of report.

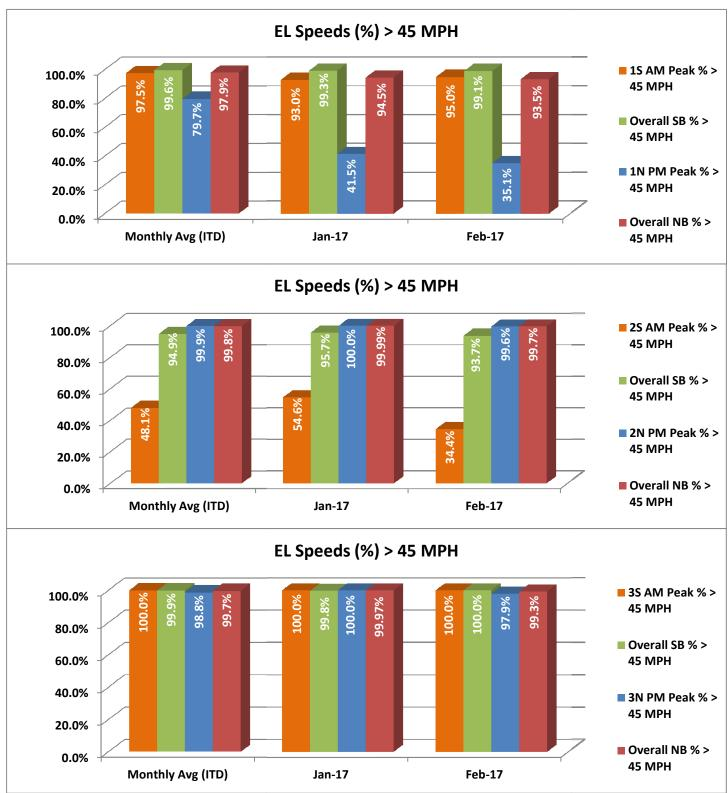


1001 NW 111 Avenue • Miami, Florida 33172 Phone: 305.470.5757 • Fax: 305.470.5832



Operations/Traffic Statistics - Speed Data

** Peak Period is defined as 6-9 AM (southbound) and 4-7 PM (northbound).



NOTE: ITD = Inception to Date; EL = Express Lanes; SB = Southbound; NB = Northbound; All data shown is based on best available information at time of report.

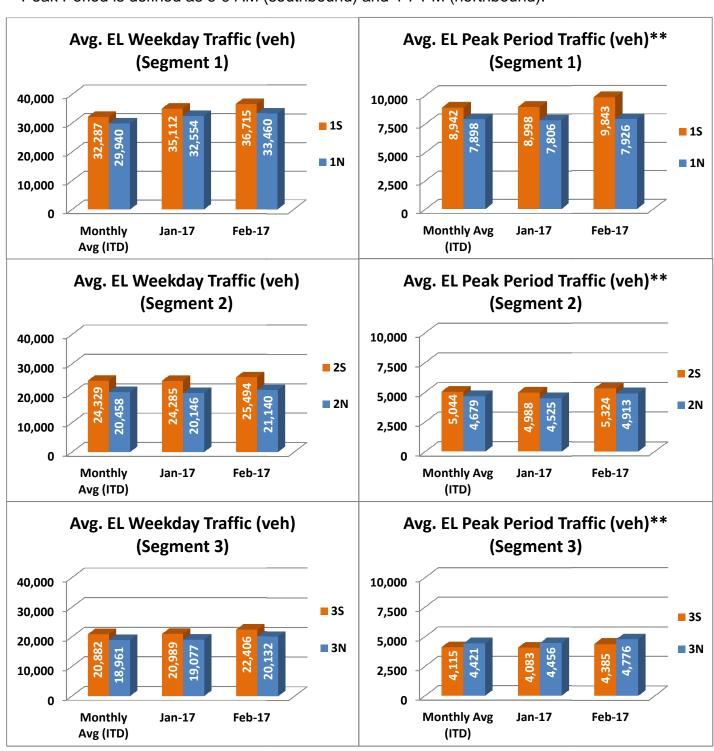


1001 NW 111 Avenue • Miami, Florida 33172 Phone: 305.470.5757 • Fax: 305.470.5832



Operations/Traffic Statistics - Volume Data

** Peak Period is defined as 6-9 AM (southbound) and 4-7 PM (northbound).



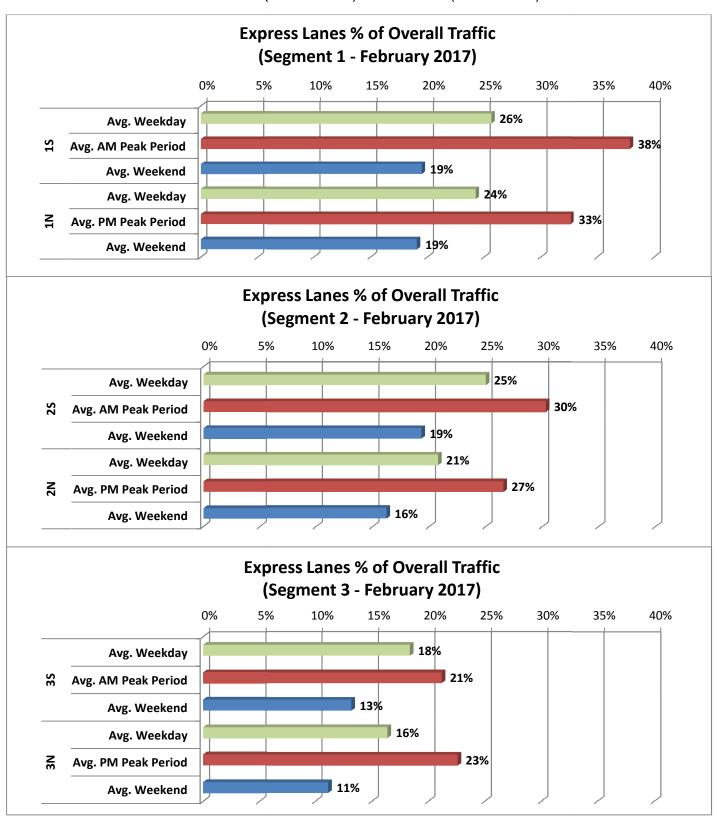
NOTE: ITD = Inception to Date

1001 NW 111 Avenue • Miami, Florida 33172 Phone: 305.470.5757 • Fax: 305.470.5832



Operations/Traffic Statistics - Volume Data

** Peak Period is defined as 6-9 AM (southbound) and 4-7 PM (northbound).

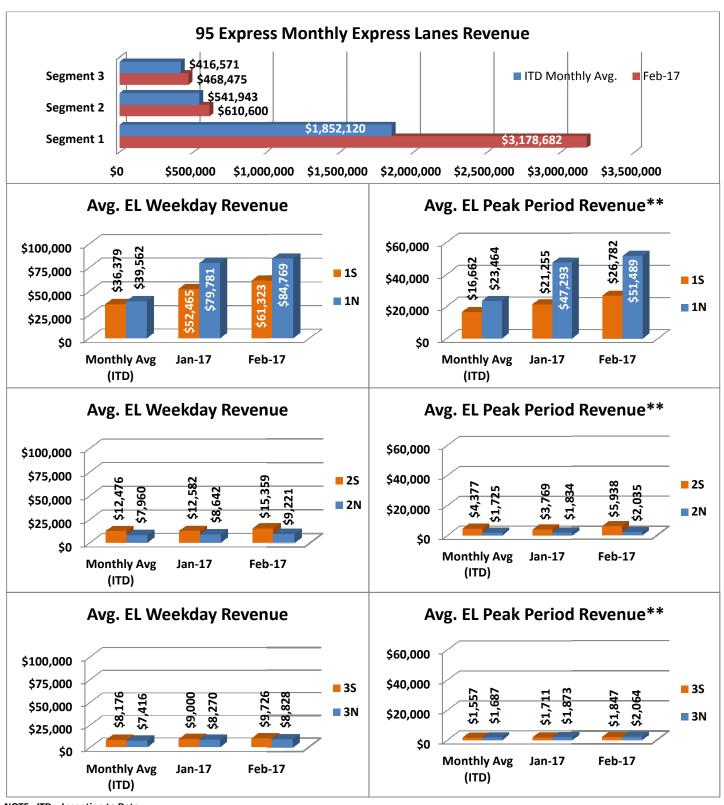


1001 NW 111 Avenue • Miami, Florida 33172 Phone: 305.470.5757 • Fax: 305.470.5832



Revenue Statistics

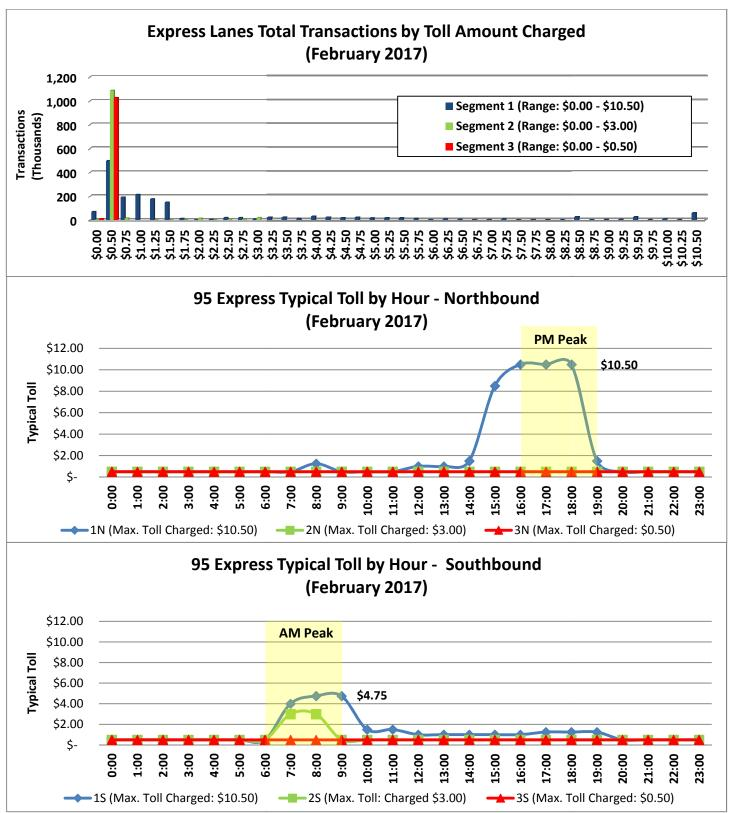
** Peak Period is defined as 6-9 AM (southbound) and 4-7 PM (northbound).



1001 NW 111 Avenue • Miami, Florida 33172 Phone: 305.470.5757 • Fax: 305.470.5832



Tolls Statistics



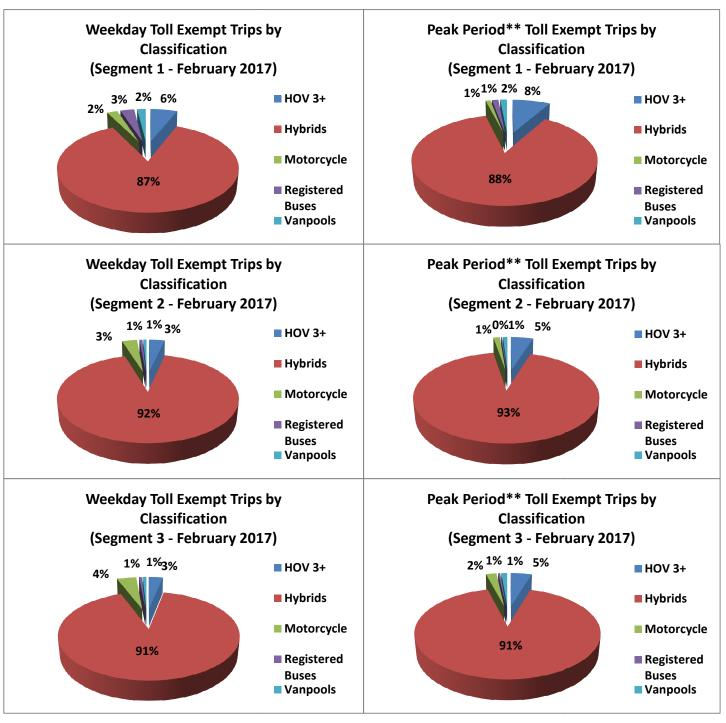
NOTE: Typical Toll represents the toll charged most frequently for each hour shown.

1001 NW 111 Avenue • Miami, Florida 33172 Phone: 305.470.5757 • Fax: 305.470.5832



Registrations—Toll Exempt Trips

The total exempt vehicle registrations increased to 9,139 through February 2017. Hybrids comprise 45% of the total registrations, while High Occupancy Vehicles (HOV) like 3+ carpools, vanpools and transit comprised the other 55%. The Weekday Toll Exempt Trips and Peak Period Toll Exempt Trips for this month are shown by classification below for each segment. On average, 52% of all Hybrid trips occurred during the Peak Periods for February 2017.



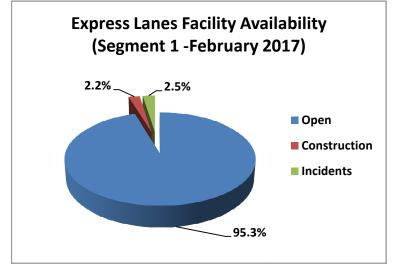
NOTE: **Peak Period is defined as 6-9 AM (southbound) and 4-7 PM (northbound).



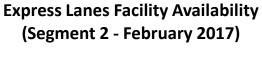
1001 NW 111 Avenue • Miami, Florida 33172 Phone: 305.470.5757 • Fax: 305.470.5832

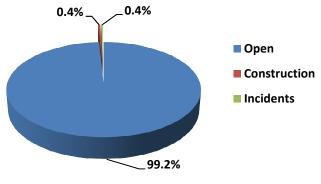


Facility Availability



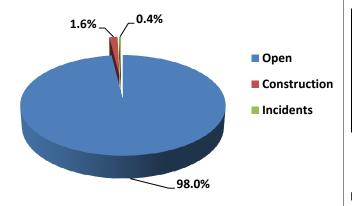
7
4.3
60
33





Segment 2 (1 mile)			
Amount Closed due to Construction			
Average Time Closed (hours):			
Amount Closed due to Incident			
Average Time Closed (minutes):	39		

Express Lanes Facility Availability (Segment 3 - February 2017)



Segment 3 (4 miles)		
Amount Closed due to Construction		
Average Time Closed (hours):		
Amount Closed due to Incident		
Average Time Closed (minutes):	30	

Note: Data shown is for combined directions.